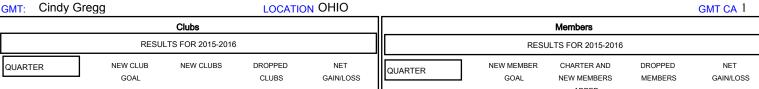


## MONTHLY MEMBERSHIP PROGRESS REPORT

District 13 C

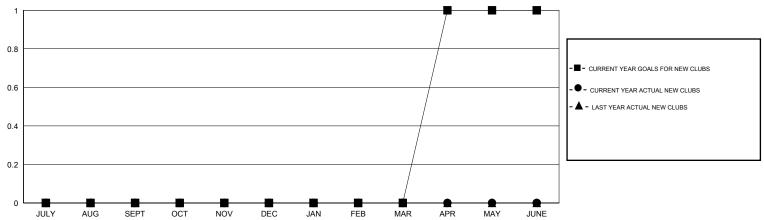
Results as of: 4/30/2016



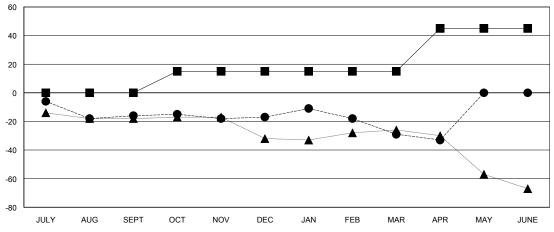
	RESU	LTS FOR 2015-2016		
QUARTER	NEW CLUB GOAL	NEW CLUBS	DROPPED CLUBS	NET GAIN/LOSS
JULY/AUG/SEPT	0	0	0	0
OCT/NOV/DEC	0	0	0	0
JAN/FEB/MAR	0	0	0	0
APR/MAY/JUNE	1	0	0	0

RESULTS FOR 2015-2016								
QUARTER	NEW MEMBER GOAL	CHARTER AND NEW MEMBERS ADDED	DROPPED MEMBERS	NET GAIN/LOSS				
JULY/AUG/SEPT	0	25	41	-16				
OCT/NOV/DEC	15	15	16	-1				
JAN/FEB/MAR	0	19	31	-12				
APR/MAY/JUNE	30	0	4	-4				

## GOALS AND ACTUAL NEW CLUBS CUMULATIVE







- CURRENT YEAR GOALS FOR NEW	
MEMBERS	

- ● - CURRENT YEAR ACTUAL MEMBERS

- ▲ - LAST YEAR ACTUAL MEMBERS

DROPPED CLUBS: 0		21 CLUBS OF 35 ADDED 1 OR MORE	GENDER DISTRIBUTION	
		NEW MEMBERS	MALE	595 (69.75%)
			FEMALE	258 (30.25%)
DROPPED MEMBERS				
DECEASED	15	CLICK HERE FOR HEALTH ASSESSMENT DATA		
CLUB CANCELLED	0		FAMILY UNIT MEMBERS	
OTHER	77		HEAD OF HOUSEHOLD	
TOTAL	92		NON-HEAD OF HOUSEHO	LD

138 68 70